

Three Critical Take-Aways: Managing Instabilities at 1D-2D Transitions 1. Cross section and mesh boundary must be identical at the connection. 2. 1D First→2D Second. 1D uses lagged 2D result, which can cause instability. 3. Output choices can mask instabilities at the boundaries. BUILDING STRONG®

Three Critical Take-Aways:
Managing Instabilities at 1D-2D Transitions

1. Cross section and mesh boundary must be identical at the connection.

2. 1D First→2D Second.
1D uses lagged 2D result, which can cause instability.

3. Output choices can mask instabilities at the boundaries.

Building Strong®

6

- 1. Choose a 1D Flow Location
- 2. Carefully align 1D XS with 2D area boundary
- 3. 1D XS Station/Elevation must be exactly the same as 2D area terrain.
- 4. Same Manning's n at the 1D-2D boundary.



/

BUILDING STRONG

7

Requirements for Connecting 1D to 2D Channels Directly

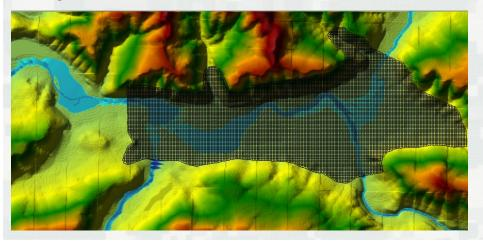
- Choose a 1D Flow Location
- 2. Carefully align 1D XS with 2D area boundary
- 3. 1D XS Station/Elevation must be exactly the same as 2D area terrain.
- 4. Same Manning's n at the 1D-2D boundary.



8

BUILDING STRONG®

1. Choose a 1D Flow Location



9

1D/2D Locations

- 1D to bay estuary or alluvial fan
- 1D river with regions of 2D river
 - ► Complicated bridge/multiple opening
 - ► Complex junction
 - ▶ Detailed WSEs (e.g. sharp bend)
 - ▶ Detailed Velocities



10

BUILDING STRONG

- Choose a 1D Flow Location...
 - ...or move connection away from the area of interest.
- 2. Carefully align 1D XS with 2D area boundary
- 3. 1D XS Station/Elevation must be exactly the same as 2D area terrain.
- 4. Same Manning's n at the 1D-2D boundary.



11

BUILDING STRONG

11

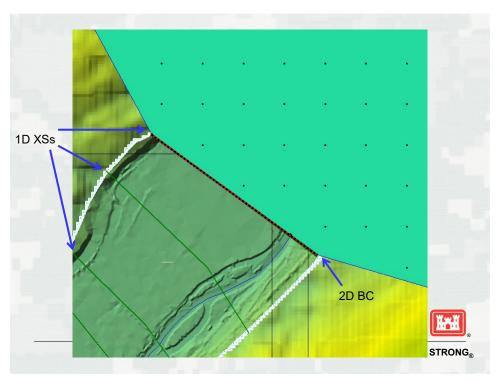
Requirements for Connecting 1D to 2D Channels Directly

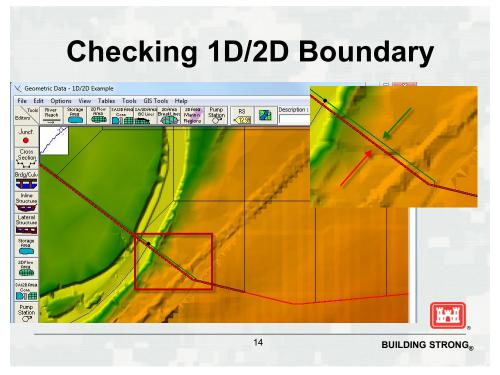
- Choose a 1D Flow Location
- 2. Carefully align 1D XS with 2D area boundary
- 3. 1D XS Station/Elevation must be exactly the same as 2D area terrain.
- Same Manning's n at the 1D-2D boundary



12

BUILDING STRONG®





- 1. Choose a 1D Flow Location
- 2. Carefully align 1D XS with 2D area boundary Why is this so important?
- 3. 1D XS Station/Elevation must be exactly the same as 2D area terrain.
- 4. Same Manning's n at the 1D-2D boundary.



15

BUILDING STRONG

15

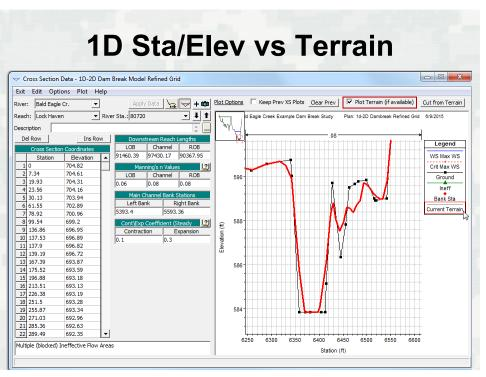
Requirements for Connecting 1D to 2D Channels Directly

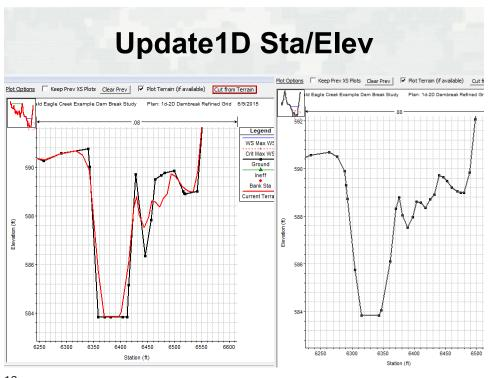
- Choose a 1D Flow Location
- 2. Carefully align 1D XS with 2D area boundary
- 3. 1D XS Station/Elevation must be exactly the same as 2D area terrain.
- Same Manning's n at the 1D-2D boundary



16

BUILDING STRONG®





- 1. Choose a 1D Flow Location
- 2. Carefully align 1D XS with 2D area boundary
- 3. 1D XS Station/Elevation must be exactly the same as 2D area terrain.
- 4. Same Manning's n at the 1D-2D boundary

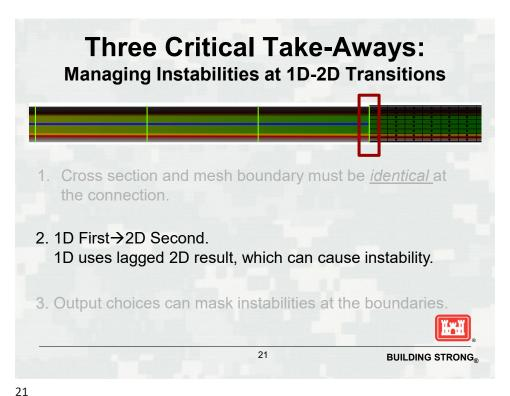


19

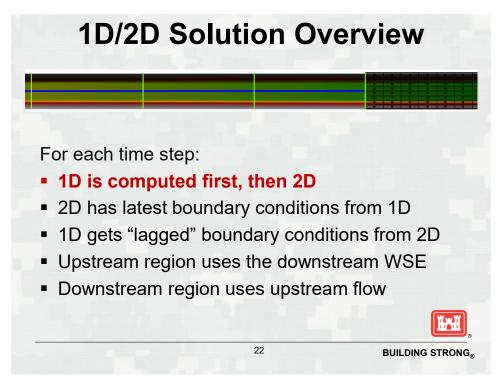
BUILDING STRONG

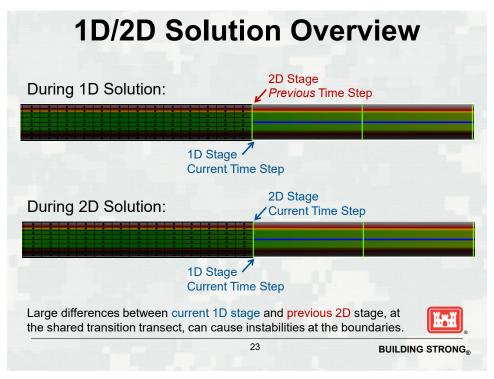
19

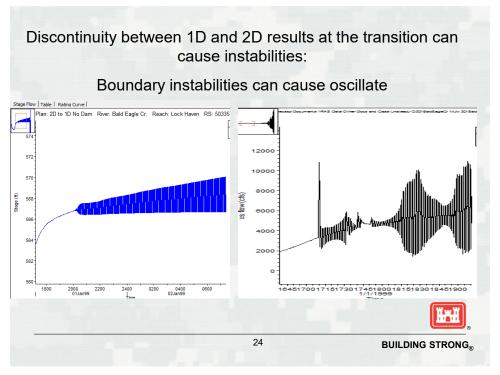
Three Critical Take-Aways: Managing Instabilities at 1D-2D Transitions 1. Cross section and mesh boundary must be identical at the connection. 2. 1D First→2D Second. 1D uses lagged 2D result, which can cause instability. 3. Output choices can mask instabilities at the boundaries.

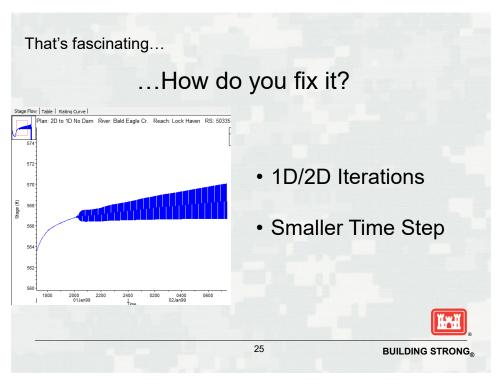


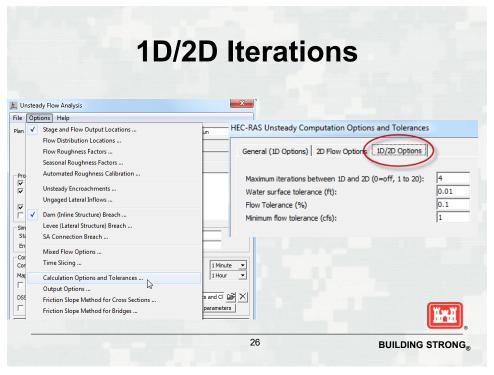
--











1D/2D Iterations

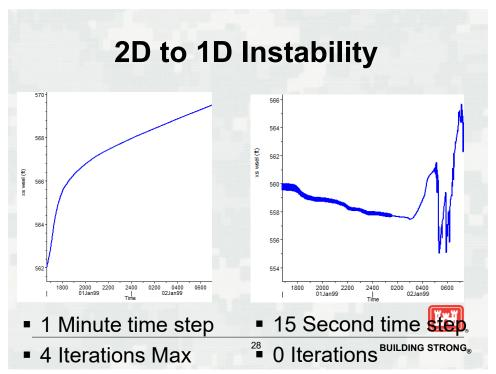
- For each time step: 1D is computed, then 2D
- Every 1D/2D boundary is checked for convergence
 - ▶ 1D to 2D WSE is checked
 - ▶ 2D to 1D Flow is checked
 - ▶ Lat Struct or SA Conn, Flow checked
 - · Flow is based on "assumed" WSE
 - Flow is re-computed from "computed" WSE

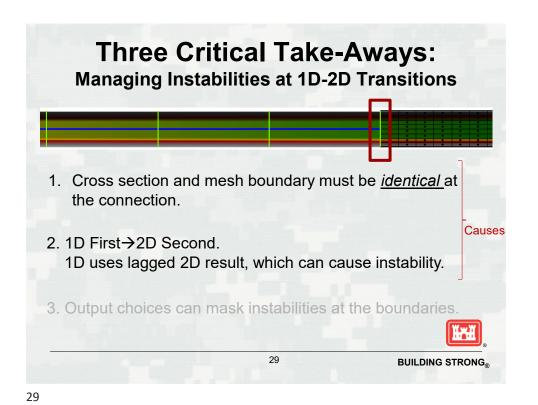
WSE IN

27

BUILDING STRONG

27





Three Critical Take-Aways:
Managing Instabilities at 1D-2D Transitions

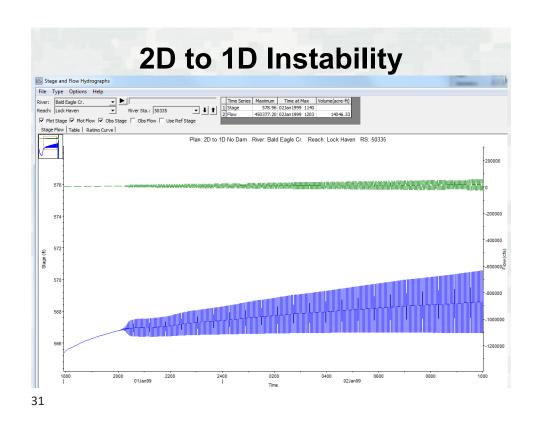
1. Cross section and mesh boundary must be identical at the connection.

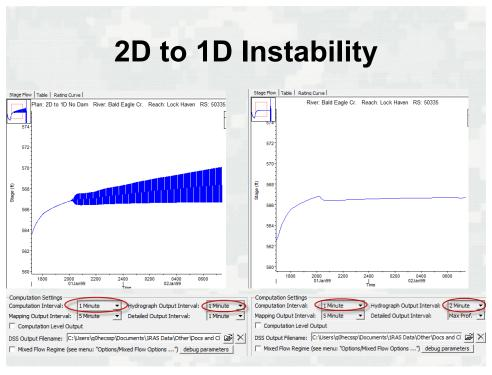
2. 1D First→2D Second.
1D uses lagged 2D result, which can cause instability.

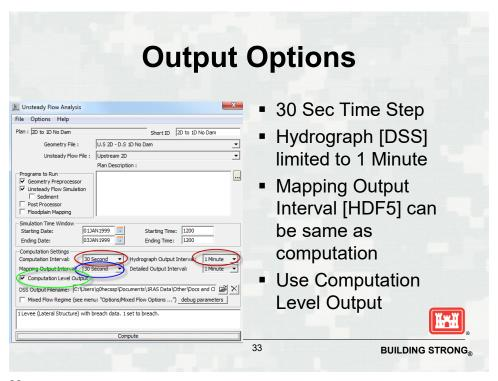
3. Output choices can mask instabilities at the boundaries.

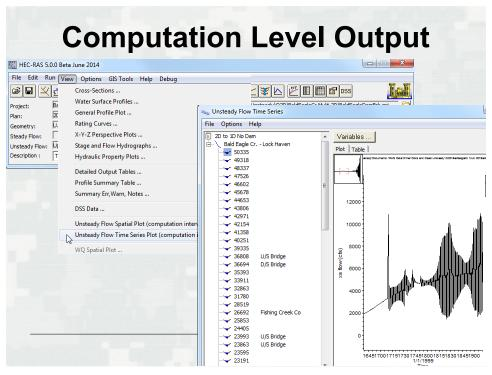
Diagnostic

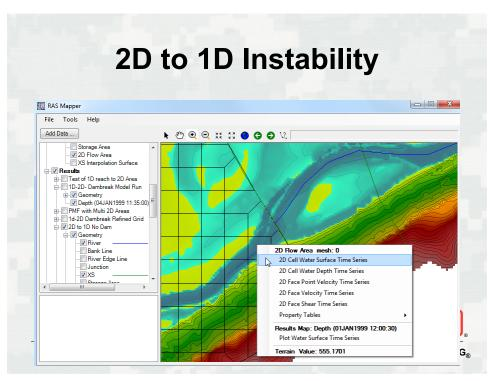
BUILDING STRONG®

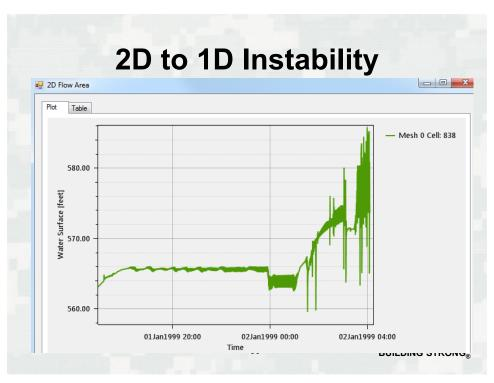













Three Critical Take-Aways:

Managing Instabilities at 1D-2D Transitions



- 1. Cross section and mesh boundary must be <u>identical</u> at the connection.
- 2. 1D First→2D Second.1D uses lagged 2D result, which can cause instability.
- 3. Output choices can mask instabilities at the boundaries.



37

BUILDING STRONG®